BOSNIA AND HERZEGOVINA AGENCY FOR STATISTICS OF BOSNIA AND HERZEGOVINA



FIRST RELEASE



CC () You are required to specify a data source when allowed in your product or application.

YEAR XVI

SARAJEVO, 03/10/2022

NUMBER 07

BUSINESS STATISTICS

Tourism, cumulative

January – August 2022

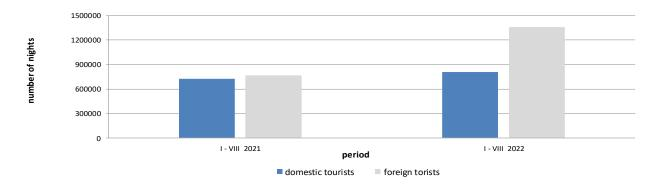
In the period from January –August 2022 tourists realised 962 897 tourists arrivals which represent the increase by 55.5% and 2 167 603 overnight stays which is increase by 45.1% as compared to the same period of 2021.

The number of domestic tourist nights increase by 11.2%, and number of foreign tourist nights increase by 77.2% as compared to the same period of 2021. Domestic tourist's share of total number of overnight stays was 37.2% and foreign tourists share was 62.8%.

Concerning the structure of foreign tourist nights, most of them (54.3%) were realised by tourists from Serbia (15.1%), Croatia (13.1%), United Arab Emirates (5.8%), Slovenia and Germany (5.4%), Saudi Arabia (4.9%) and Turkey (4.6%). Tourists from other countries realised 45.7% of tourist nights.

Regarding the average detention of foreign tourist stays, on the first place comes Kuwait with average stay of 3.8 nights, Ireland and United Arab Emirates with 3.1 nights, France with 3.0 nights, Qatar with 2.9 nights and Egypt and Japan both by 2.8 nights.

According to the type of accommodation facility the highest number of nights was recorded in Hotels and similar accommodation with share of 93.3%.



Tourists nights, January - August 2021 and 2022

Table1 : Tourist arrivals and nights

Indices Indita Indices Indices		ARRIVALS			NIGHTS			I - VIII 2022	
		I - VIII 2021 *	I - VIII 2022	<u>I - VIII 2022</u>	I - VIII 2021 *	I - VIII 2022	<u>I - VIII 2022</u>	nights	Average number of nights by arrivals
	TOTAL	619 269	962 897	155.5	1493 545	2167 603	145.1	100.0	2,3
Domestic tourist 307 970 361 684 117.4 725 614 807 014 111.2 37.2 2,2	Domestic tourist	307 970	361 684	117.4	725 614	807 014	111.2	37.2	2,2
Foreign tourist 311 299 601 213 193.1 767 931 1360 589 177.2 62.8 2,3	Foreign tourist	311 299	601 213	193.1	767 931	1360 589	177.2	62.8	2,3
*) final dana	*) final dana								

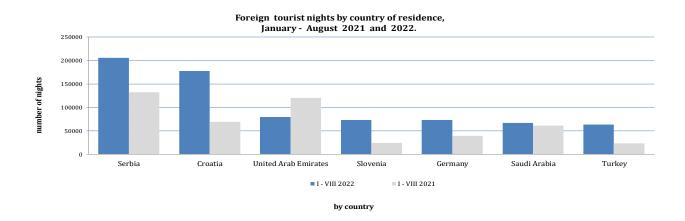


Table 2 : Foreign tourist arrivals and nights by country of residence

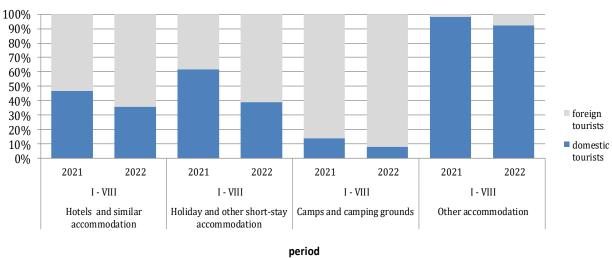
		ARRIVALS			NIGHTS	I - VIII 2022		
	I - VIII 2021 *	I - VIII 2022	Indices <u>I - VIII 2022</u> I - VIII 2021	I - VIII 2021 *	I - VIII 2022	Indices <u>I - VIII 2022</u> I - VIII 2021	Structure of nights %	Average number of nights by arrivals
TOTAL	311 299	601 213	193.1	767 931	1360 589	177.2	100.0	2,3
Albania	984	1 811	184.0	2 047	3 584	175.1	0.3	2.0
Austria	10 234	20 257	197.9	21 758	41 470	190.6	3,0	2.0
Belgium	1 857	4 057	218.5	4 180	8 806	210.7	0.6	2,2
Bulgaria	906	3 541	390.8	2 095	6 468	308.7	0.5	1,8
Montenegro	9 427	15 834	168.0	20 976	34 772	165.8	2,6	2,2
Czech Republic	2 007	4 725	235.4	4 305	9 676	224.8	0.7	2.0
Denmark	1 432	4 396	307.0	3 365	11 387	338.4	0.8	2,6
Estonia	173	278	160.7	463	470	101.5	0.0	1,7
Finland	250	945	378.0	1 395	2 074	148.7	0.2	2,2
France	5 038	11 395	226.2	14 388	34 682	241.0	2,5	3.0
Greece	684	3 035	443.7	1 573	6 685	425.0	0.5	2,2
Netherlands	4 916	12 263	249.5	11 236	29 123	259.2	2,1	2,4
Croatia	29 617	79 987	270.1	69 135	177 787	257.2	13,1	2,2
Ireland	501	1 843	367.9	1 261	5 726	454.1	0.4	3,1
Iceland	33	154	466.7	60	306	510.0	0.0	2.0

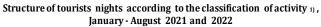
(continued on next page)

(continued)

								(continued)
		ARRIVALS			NIGHTS		I - VII	I 2022
	I - VIII 2021 *	I - VIII 2022	Indices <u>I - VIII 2022</u> I - VIII 2021	I - VIII 2021 *	I - VIII 2022	Indices <u>I - VIII 2022</u> I - VIII 2021	Structure of nights %	Average number of nights by arrivals
Italy	5 197	14 746	283.7	11 768	30 408	258.4	2,2	2,1
Cyprus	87	408	469.0	235	688	292.8	0.1	1,7
Latvia	124	326	262.9	455	721	158.5	0.1	2,2
Lithuania	209	1 246	596.2	415	2 447	589.6	0.2	2.0
Luxembourg	631	898	142.3	1 314	2 083	158.5	0.2	2,3
Hungary	2 937	8 456	287.9	7 389	19 783	267.7	1,5	2,3
Malta	23	221	960.9	97	476	490.7	0.0	2,2
Norway	620	2 930	472.6	1 621	6 086	375.4	0.4	2,1
Germany	15 561	32 761	210.5	39 297	72 963	185.7	5,4	2,2
Poland	4 646	16 079	346.1	10 234	37 182	363.3	2,7	2,3
Portugal	716	1 888	263.7	1 362	4 873	357.8	0.4	2,6
Romania	1 750	3 473	198.5	3 546	6 9 3 9	195.7	0.5	2.0
Russian Federation	1 644	3 322	202.1	3 547	6 931	195.4	0.5	2,1
Southern Macedonia	2 040	5 751	281.9	5 0 3 6	11 249	223.4	0.8	2.0
Slovakia	966	2 846	294.6	2 033	6 588	324.1	0.5	2,3
Slovenia	11 968	35 015	292.6	24 234	73 111	301.7	5,4	2,3
Serbia	60 624	95 900	158.2	132 203	205 507	155.4	15,1	2,1
Spain	2 045	5 992	293.0	5 379	14 320	266.2	1,1	2,1
Switzerland (including Liechtenstein)	2 043 5 460	9 180	168.1	12 538	14 320	152.5	1,1	2,4
Sweden	3 400 4 270	8 602	201.5	12 338	20 500	132.3	1,4	2,1
Turkey	10 816	38 825	359.0	23 261	63 194	271.7		
	2 520	7 530	298.8	23 201 5 873	17 978	306.1	4,6	1,6 2,4
United Kingdom Ukraine	2 520 1 188	1 285	108.2	2 821	2 883	102.2	1,3 0.2	2,4 2,2
Other European countries	701	2 165	308.8	2 582	2 883 5 481	212.3	0.2	2,2
Egypt	376	2 105 458	121.8	1 092	1 287	117.9	0.4	2,3
South Africa	80	328	410.0	1072	600	397.4	0.1	1,8
Other African countries	827	1 169	410.0 141.4	1986	2 918	146.9	0.0	2,5
Canada	772	2 615	338.7	2 252	6 094	270.6	0.2	2,3
United States of America	8 459	2013	240.7	18 071	46 593	270.0	3,4	2,3
Other Northern American countries	218	615	240.7	657	1 277	194.4	0.1	2,3
Brazil	218	1 198	410.3	655	3 283	501.2	0.1	2,1 2,7
Other Southern and Central American countries	846	2 288	270.4	1 879	5 285 4 594	244.5	0.2	2,7
Bahrain	7 894	6 906	87.5	19 347	18 445	95.3	1,4	2,7
India	421	1 046	248.5	1341	2 318	172.9	0.2	2,7
Iran	74	166	240.5	400	338	84.5	0.2	2,2
Israel	4 285	5 699	133.0	10 347	14 784	142.9	1,1	2.6
Japan	131	407	310.7	380	14704	295.8	0.1	2,0
Republic of Korea	67	1 207	1)	214	1 124	295.8 934.1	0.1	2,8 1,7
Qatar	2 872	3 338	116.2	9 262	9568	934.1 103.3	0.1	1,7 2,9
China	972	2 938	302.3	9 202 3 204	6 925	216.1	0.7	2,9 2,4
Kuwait	7 419	2 9 38 9 479	127.8	30 282	35 690	117.9	2,6	3,8
Malaysia	69	3 515	127.8	142	4 494	117.9	0.3	3,8 1,3
Oman	4 160	9 728	233.8	10 582	23 429	221.4	0.3 1,7	2,4
Saudi Arabia	23 668			61 024		109.7		
		27 609	116.7		66 936 70 353		4,9	2,4
United Arab Emirates	39 665	25 787	65.0	119 959	79 253	66.1	5,8	3,1
Other Asian countries	2 398	7 094	295.8	6 776	17 364	256.3	1,3	2,4
Australia	448	2 487	555.1	900	5 856	650.7	0.4	2,4
New Zealand	29	243	837.9	61	547	896.7	0.0	2,3
Other countries of Oceania	55	165	300.0	107	349	326.2	0.0	2,1

*) final data 1) Index higher than 999







	ARRIVALS				I - VIII 2022		
	I - VIII 2021 *	I - VIII 2022	Indices <u>I - VIII 2022</u> I - VIII 2021	I - VIII 2021 *	I - VIII 2022	Indices <u>I - VIII 2022</u> I - VIII 2021	Structure of nights %
TOTAL	619 269	962 897	155.5	1493 545	2167 603	145.1	100.0
Hotels and similar accommodation	589 227	919 014	156.0	1383 425	2023 149	146.2	93.3
Holiday and other short-stay accommodation	17 153	27 384	159.6	44 338	71 150	160.5	3,3
Camps and camping grounds	8 692	11 061	127.3	14 294	19 507	136.5	0.9
Other accommodation	4 197	5 438	129.6	51 488	53 797	104.5	2,5
Domestic tourists	307 970	361 684	117.4	725 614	807 014	111.2	37.2
Hotels and similar accommodation	290 014	342 906	118.2	645 675	728 088	112.8	33.6
Holiday and other short-stay accommodation	12 268	13 259	108.1	27 334	27 610	101.0	1,3
Camps and camping grounds	1 646	858	52.1	2 009	1 592	79.2	0.1
Other accommodation	4 042	4 661	115.3	50 596	49 724	98.3	2,3
Foreign tourist	311 299	601 213	193.1	767 931	1360 589	177.2	62.8
Hotels and similar accommodation	299 213	576 108	192.5	737 750	1295 061	175.5	59.7
Holiday and other short-stay accommodation	4 885	14 125	289.2	17 004	43 540	256.1	2,0
Camps and camping grounds	7 046	10 203	144.8	12 285	17 915	145.8	0.8
Other accommodation	155	777	501.3	892	4 073	456.6	0.2

1) The Classification of Economic Activities of BiH 2010 *) final data

NOTES ON METHODOLOGY

The purpose of the statistical survey

The purpose of the statistical survey is to monitor the tourist activity realised in commercial accommodation establishments and to provide internationally comparable BiH's statistics of tourism in accordance with current EU Regulation for the tourism statistics.

Observation units

Observation units are all business entities /legal units which are, by the main activity, registered in accommodation activity (division 55 - KD BiH 2010), persons as well as households that rent accommodation establishments to tourists. For the purpose of the survey, Classification of Activities in Bosnia and Herzegovina - KD BiH 2010 was used, and it is fully compliant with the European Classification of Economic Activities - NACE Rev. 2.

Coverage

Reporting units are all business entities (enterprises, entrepreneurs, institutions, associations etc.) and parts thereof engaged in providing accommodation servi in tourism registered according to the CA BiH 2010 under section : 55.1 (hotels and similar accommodation), 55.2 (holiday and other short - stay accommodation), 55.3 (camps and camping grounds), 55.9 (other accommodation), health institutions for their facilities in which persons stay for medical rehabilitation (costs are on persons themselves), business entities and parts thereof engaged in tourist stay in rural households, houses, camps, apartments and rooms directly rented by private persons/households. Survey covers the entire territory of Bosnia and Herzegovina.

Source and methods of data collection

Data on turnover of tourists (number of tourist arrivals and tourist nights) are collected from regular monthly report (TU-11 form). Reports are usually made on the basis of reception records in guest books, entities and their parts engaged in organising and arranging of tourists.

Definitions

Tourism means the activity of visitors taking a trip to a main destination outside their usual environment for less than a year, for leisure, business or other personal purpose other than to be employed by a resident entity in the place visited.

Tourist is every person who, outside his place of permanent residence, spends one night in a hotel or some other accommodation facility for reasons of rest, recreation, health, study, sport, religion, family, business, public tasks or meeting.

Residence is a place where a person came with the intention of permanent stay. Tourist is registered in every place or establishment where he stays and, therefore, in case he/she changes the place or establishment, he/she must register again, which results in data ambiguity. Consequently, the statistics register the number of tourist arrivals and not the number of tourists.

Domestic tourist is a person with permanent residence in the BiH who spends at least one night in a hotel or same other accommodation establishment outside their place or residence.

Foreign tourist is every person with permanent residence outside in BiH who temporarily resides in BiH and who spends at least one night in a hotel or same other accommodation establishment.

Symbols

no occurrence0,0 value not zero but less than 0,05 unit of measure use

