#### **BOSNIA AND HERZEGOVINA** AGENCY FOR STATISTICS OF BOSNIA AND HERZEGOVINA



FIRST RELEASE

CC () You are required to specify a data source when allowed in your product or application.

YEAR VII

SARAJEVO, 25/02/2021

NUMBER 4

# **BUSINESS STATISTICS**

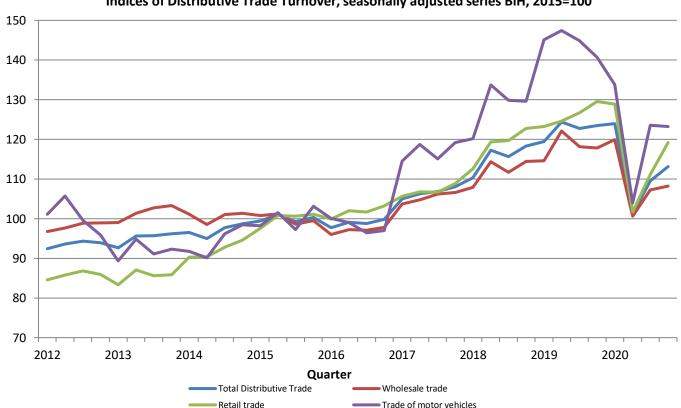
# **DISTRIBUTIVE TRADE TURNOVER INDICES IN BIH, IV QUARTER 2020**

The total seasonally adjusted distributive trade turnover in the fourth quarter of 2020 in BiH increased by 3.3% compared with the third quarter of 2020. A decrease in turnover was recorded in wholesale trade by 0.9%, in retail trade by 7.3% and wholesale and retail trade of motor vehicles and motorcycles decreased by 0.2%.

The largest increase in turnover was recorded in Sale, maintenance and repair of motorcycles and related parts and accessories in the amount of 17.9%, while the largest decrease in turnover was recorded in maintenance and repair of motor vehicles in the amount of 2.7%.

Indices of distributive trade turnover in BiH in the fourth quarter of 2020 increased by 13.1% compared to the base (2015) year. The increase in turnover was recorded in wholesale and retail trade of motor vehicles and motorcycles by 23.3%, in retail trade by 19.2%, while in wholesale trade the increase of turnover growth was 8.2% compared to the base (2015) year.

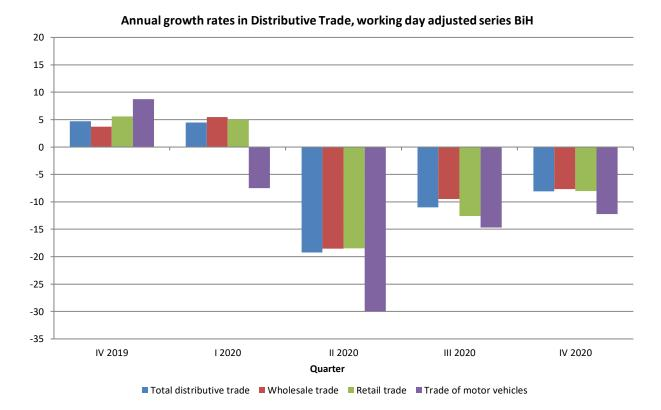
The data are seasonally adjusted.



# Indices of Distributive Trade Turnover, seasonally adjusted series BiH, 2015=100

Total distributive trade turnover in BiH, working day adjusted, in the fourth quarter of 2020 recorded a decrease of 0.1% compared with the same quarter of the previous year. The turnover decreased in wholesale and retail trade of motor vehicles and motorcycles by 12.2%, in wholesale trade by 7.7% and in retail trade by 8.0%.

The highest increase in turnover was recorded in Sales, maintenance and repair of motorcycles and related parts and accessories by 105.0%, while the largest decrease was recorded in the Retail sale of automotive fuel in specialised stores by 22.8%.



Data are working day adjusted.

In the structure of total trade turnover (gross, non-adjusted data) in the fourth quarter the greatest share is realized in the wholesale trade (55.2%), followed by retail trade (38.9%) and trade and maintenance of motor vehicles and motorcycles (5.9%).

Name of a chining VD Bill 2010	sea	asonally a	ljusted da	working day adjusted data			
Name of activity- KD BiH 2010	<u>IV 2020</u> III 2020	<u>III 2020</u> II 2020	<u>IV 2020</u> ø2019	<u>IV 2020</u> ø2015	<u>IV 2020</u> IV 2019	<u>III 2020</u> III 2019	<u>II 2020</u> II 2019
Total distributive trade	3.3	8.3	-7.6	13.1	-8.1	-11.0	-19.2
Wholesale and retail trade of motor vehicles and motorcycles	-0.2	18.8	-14.7	23.3	-12.2	-14.7	-30.0
Wholesale trade	0.9	6.6	-8.4	8.2	-7.7	-9.5	-18.5
Retail trade	7.3	9.2	-5.4	19.2	-8.0	-12.6	-18.5

Table 1: Basic value indicators of distributive trade turnover in BiH

Table 2: Quarterly growth rates of distributive trade turnover calculated from valu	e indices
---	-----------

	CodeKD BiHActivity- KD BiH 20102010		<u>IV 2019</u> III 2019	<u>I 2020</u> IV 2019	<u>II 2020</u> I 2020	<u>III 2020</u> II 2020	<u>IV 2020</u> III 2020
	G	Wholesale and retail trade, repair of motor vehicles and motorcycles	0.6	0.4	-18.4	8.3	3.3
	45	Wholesale and retail trade and repair of motor vehicles and motorcycles	-2.9	-4.9	-22.3	18.8	-0.2
	45.1	Sale of motor vehicles	-4.3	-8.0	-26.2	27.7	-1.0
	45.2	Maintenance and repair of motor vehicles	-2.6	-3.8	-27.2	25.0	-2.7
	45.3	Sale of motor vehicle parts and accessories	-1.2	-0.8	-16.5	7.6	1.1
•	45.4	Sale, maintenance and repair of motorcycles and related parts and accessories	21.2	17.8	-0.1	40.4	17.9
	46	Wholesale trade, except of motor vehicles and motorcycles	-0.2	1.7	-16.1	6.6	0.9
	46.1	Wholesale on a fee or contract basis	1.7	-1.4	-16.5	16.1	-2.0
	46.2	Wholesale of agricultural raw materials and live animals	4.0	5.5	4.8	2.4	2.8
	46.3	Wholesale of food, beverages and tobacco	-2.0	7.9	-15.7	5.9	-2.4
	46.4	Wholesale of household goods	-0.6	3.4	-11.8	8.0	4.5
	46.5	Wholesale of information and communication equipment	10.5	-2.1	4.0	8.3	1.1
	46.6	Wholesale of other machinery, equipment and supplies	-0.8	-15.1	-14.2	9.0	5.0
	46.7	Other specialised wholesale	-0.9	-0.4	-21.4	5.6	2.3
	46.9	Non-specialised wholesale trade	1.6	1.3	-15.7	6.9	-1.3
	47	Retail trade, except of motor vehicles and motorcycles	2.3	-0.5	-21.1	9.2	7.3
	47.3	Retail sale of automotive fuel in specialised stores	-1.4	-8.4	-30.0	11.1	8.3
4	47-47.3	Retail trade, excluding retail trade of automotive fuel	3.7	2.2	-18.2	8.7	7.0

\* seasonally adjusted data

Code KD BiH 2010	Activity- KD BiH 2010	<u>I 2020</u> I 2019	<u>II 2020</u> II 2019	<u>III 2020</u> III 2019	<u>IV 2020</u> IV 2019	<u>I-IV 2020</u> I-IV 2019
G	Wholesale and retail trade, repair of motor vehicles and motorcycles	4.5	-19.2	-11.0	-8.1	-9.1
45	Wholesale and retail trade and repair of motor vehicles and motorcycles	-7.5	-30.0	-14.7	-12.2	-16.5
45.1	Sale of motor vehicles	-4.9	-35.2	-17.0	-14.2	-18.7
45.2	Maintenance and repair of motor vehicles	-11.2	-38.2	-14.6	-14.6	-20.2
45.3	Sale of motor vehicle parts and accessories	-10.5	-20.1	-11.9	-9.9	-13.0
45.4	Sale, maintenance and repair of motorcycles and related parts and accessories	29.4	25.9	104.0	105.0	63.4
46	Wholesale trade, except of motor vehicles and motorcycles	5.4	-18.5	-9.5	-7.7	-8.3
46.1	Wholesale on a fee or contract basis	2.2	-28.7	-2.7	-6.2	-10.3
46.2	Wholesale of agricultural raw materials and live animals	13.4	18.1	17.8	20.8	17.4
46.3	Wholesale of food, beverages and tobacco	14.3	-10.1	-5.5	-5.9	-2.8
46.4	Wholesale of household goods	11.4	-14.4	-2.3	4.3	-0.4
46.5	Wholesale of information and communication equipment	11.1	11.0	23.6	10.7	13.9
46.6	Wholesale of other machinery, equipment and supplies	-10.5	-35.4	-21.5	-16.0	-21.6
46.7	Other specialised wholesale	-2.2	-27.4	-18.2	-15.3	-16.6
46.9	Non-specialised wholesale trade	7.6	-14.9	-7.3	-9.8	-6.8
47	Retail trade, except of motor vehicles and motorcycles	5.0	-18.5	-12.6	-8.0	-9.2
47.3	Retail sale of automotive fuel in specialised stores	-4.1	-34.8	-29.8	-22.8	-24.1
47-47.3	Retail trade, excluding retail trade of automotive fuel	8.1	-12.6	-5.9	-2.7	-3.8

# Table 3: Annual growth rates of distributive trade turnover calculated from value indices

working day adjusted data

Code KD BiH		Activity- KD BiH 2010	2019		2020				
	о 2010	Activity- KD Bin 2010	IV	Ι	II	III	IV		
	G	Wholesale and retail trade, repair of motor vehicles and motorcycles	123.4	124.0	101.2	109.5	113.1		
	45	Wholesale and retail trade and repair of motor vehicles and motorcycles	140.7	133.8	103.9	123.5	123.3		
	45.1	Sale of motor vehicles	155.9	143.4	105.8	135.1	133.8		
-	45.2	Maintenance and repair of motor vehicles	131.8	126.7	92.2	115.3	112.2		
	45.3	Sale of motor vehicle parts and accessories	125.4	124.4	103.9	111.8	113.0		
	45.4	Sale, maintenance and repair of motorcycles and related parts and accessories	124.8	147.0	146.9	206.3	243.1		
	46	Wholesale trade, except of motor vehicles and motorcycles	117.9	119.9	100.6	107.3	108.2		
	46.1	Wholesale on a fee or contract basis	94.2	92.9	77.6	90.1	88.4		
	46.2	Wholesale of agricultural raw materials and live animals	111.6	117.8	123.4	126.4	130.0		
	46.3	Wholesale of food, beverages and tobacco	108.7	117.3	98.9	104.8	102.2		
	46.4	Wholesale of household goods	121.6	125.8	111.0	119.8	125.2		
	46.5	Wholesale of information and communication equipment	127.4	124.7	129.7	140.4	142.0		
	46.6	Wholesale of other machinery, equipment and supplies	211.3	179.5	153.9	167.7	176.1		
	46.7	Other specialised wholesale	124.5	124.0	97.5	102.9	105.3		
	46.9	Non-specialised wholesale trade	105.1	106.4	89.7	95.9	94.7		
	47	Retail trade, except of motor vehicles and motorcycles	129.5	128.8	101.7	111.1	119.2		
	47.3	Retail sale of automotive fuel in specialised stores	132.4	121.3	84.9	94.3	102.1		
47	7-47.3	Retail trade, excluding retail trade of automotive fuel	128.6	131.5	107.5	116.9	125.0		

# Table 4: Quarterly value indices of distributive trade turnover, 2015=100

\* seasonally adjusted data

Code	tributive trade turnover indices - gr	growth rates			turnover indices 2015=100				
KD BiH 2010	Activity- KD BiH 2010	<u>IV 2020 IV</u> III 2020 IV			IV 2019			III 2020	IV 2020
G	Wholesale and retail trade, repair of motor vehicles and motorcycles	-0.6	-8.1	-3.7	128.3	107.1	101.7	118.6	117.9
45	Wholesale and retail trade and repair of motor vehicles and motorcycles	6.0	-12.2	-7.3	152.2	116.1	105.7	126.1	133.6
45.1	Sale of motor vehicles	-3.8	-14.2	-16.8	153.4	132.1	113.9	136.9	131.7
45.2	Maintenance and repair of motor vehicles	3.7	-14.6	-9.2	146.8	103.7	90.7	120.9	125.3
45.3	Sale of motor vehicle parts and accessories	20.0	-9.9	5.9	152.3	100.6	99.0	114.3	137.2
45.4	Sale, maintenance and repair of motorcycles and related parts and accessories	-34.1	127.6	70.1	73.8	101.3	167.1	254.8	167.9
46	Wholesale trade, except of motor vehicles and motorcycles	-1.4	-7.7	-4.2	123.4	104.2	100.4	115.6	114.0
46.1	Wholesale on a fee or contract basis	-8.0	-6.2	-4.7	98.9	74.2	81.4	100.8	92.8
46.2	Wholesale of agricultural raw materials and live animals	0.1	20.8	13.2	98.6	126.2	129.9	118.9	119.1
46.3	Wholesale of food, beverages and tobacco	-9.4	-5.9	-3.2	111.4	99.8	100.4	115.7	104.8
46.4	Wholesale of household goods	14.5	4.3	10.8	133.7	121.0	102.0	121.9	139.5
46.5	Wholesale of information and communication equipment	21.9	10.7	42.5	151.4	112.2	118.2	137.4	167.5
46.6	Wholesale of other machinery, equipment and supplies	16.0	-16.0	-6.6	240.8	149.5	152.6	174.4	202.3
46.7	Other specialised wholesale	-5.4	-15.3	-15.4	127.4	103.4	99.9	114.1	107.8
46.9	Non-specialised wholesale trade	-3.6	-9.8	-3.7	110.6	93.4	89.6	103.5	99.8
47	Retail trade, except of motor vehicles and motorcycles	-0.4	-8.0	-2.5	132.4	110.3	103.0	122.3	121.8
47.3	Retail sale of automotive fuel in specialised stores	-1.9	-22.8	-19.7	136.3	100.7	84.5	107.2	105.2
47- 47.3	Retail trade, excluding retail trade of automotive fuel	0.1	-2.7	3.7	131.1	113.6	109.4	127.4	127.6

Code KD BiH 2010	Activity - KD BiH 2010
G	Wholesale and retail trade; repair of motor vehicles and motorcycles
45	Wholesale and retail trade and repair of motor vehicles and motorcycles
45.1	Sale of motor vehicles
45.2	Maintenance and repair of motor vehicles
45.3	Sale of motor vehicle parts and accessories
45.4	Sale, maintenance and repair of motorcycles and related parts and accessories
46	Wholesale trade, except of motor vehicles and motorcycles
46.1	Wholesale on a fee or contract basis
46.2	Wholesale of agricultural raw materials and live animals
46.3	Wholesale of food, beverages and tobacco
46.4	Wholesale of household goods
46.5	Wholesale of information and communication equipment
46.6	Wholesale of other machinery, equipment and supplies
46.7	Other specialised wholesale
46.9	Non-specialised wholesale trade
47	Retail trade, except of motor vehicles and motorcycles
47.1	Retail sale in non-specialised stores
47.2	Retail sale of food, beverages and tobacco in specialised stores
47.3	Retail sale of automotive fuel in specialised stores
47.4	Retail sale of information and communication equipment in specialised stores
47.5	Retail sale of other household equipment in specialised stores
47.6	Retail sale of cultural and recreation goods in specialised stores
47.7	Retail sale of other goods in specialised stores
47.8	Retail sale via stalls and markets
47.9	Retail trade not in stores, stalls or markets

# Appendix: Extract from Classification of Activities - KD BiH 2010.

# **METHODOLOGY NOTES**

#### Aim of the survey

Services statistics take an important place in the national economy and have a major role in recent decades. The reason for this is the large number of business entities engaged in services, especially in trade activities, and the fact they have a significant contribution in realized turnover of BiH.

Primary goal of distributive trade statistics is to provide timely information on change of level of realized turnover and other relevant indicators. The distributive trade turnover index is one of the key indicators of economic activity in the country, which helps government bodies, and private sector enterprises in the decision-making process. It is also applied for the estimation of trade sector output, household consumption, as well as in the calculation of national accounts. Survey methodology is completely harmonized with the one prescribed by Council Regulation (EC) No.1165/98 concerning short-term statistics from the 1998 (Annex D) and its amendments (hereinafter EU STS regulation) and with Eurostat recommendations for this statistical area.

#### Coverage

The survey comprises business entities /legal units which are, by the main activity, registered within trade activity (section G- KD BiH 2010), and in minor extent businesses which are, according to their main activity, classified in other activities (industry, construction, hotels and restaurants etc.), but also perform trade activities. For the purpose of the survey, Classification of Activities in Bosnia and Herzegovina - KD BiH 2010 was used, and it is fully compliant with the European Classification of Economic Activities - NACE Rev. 2. The survey covers the entire territory of Bosnia and Herzegovina. Entrepreneurs are not included.

#### Sample design

In conducting survey on distributive trade in BiH the combined method of full coverage and stratified random sampling is used. The sample is divided into strata according to class of financial data (financial report of the previous year) and the activity of business entity (divisions 45, 46 and 47-KD BiH 2010). As an additional stratification variable, the number of employees is used. The chosen sample on distributive trade in 2020 is representative at the level of Bosnia and Herzegovina and at the level of the Federation of BiH, Republic of Srpska and District Brčko.

#### Data collection and processing

The three statistical institutions in BiH participate in conducting the survey. The main observation variable is the quarterly turnover of business entity, excluding VAT, which is in accordance with EU-STS regulation separately stated. Data collected from the reporting units, using the form K KPS TRG 02, is the basis for the evaluation data for the total population. Aggregation of turnover at higher levels (division, section or special aggregates) of activity is carried out prior to the compilation of indices.

### **Index compilation**

Distributive trade indices are calculated compared with the new base year (2015), from the first quarter 2018, which is revised every five years according to the EU-STS regulations. EU Regulation (EC) No 472/2008 prescribes the application of 2015 as a base year, starting from January 2018 in all EU member states. Value index of distributive trade is expressed in current prices (unadjusted for price change).

#### Seasonal and working day adjustment of index

The statistical institutions in BiH, taking into account data dissemination in the EU, are publishing indices in the following forms:

- original (unadjusted) indices,
- seasonally adjusted indices deseasoned indices (SA seasonally adjusted) and
- calendar adjusted indices (WDA- working-day adjusted)

Since the seasonally and calendar adjusted indices are far more significant and representative for the users of statistical data, they are listed in tabular form.

Seasonal adjustment means that the data are adjusted for seasonal influences and calendar days. Quarterly indices and growth rates are, according to Eurostat's recommendations, presented and interpreted in seasonally adjusted form.

Calendar adjustment implies that the data are adjusted for the impact of calendar and workdays. The data that are compared with the data from the same period of the previous year are presented and interpreted in the calendar-adjusted form of an index or growth rate. When these calendar effects significantly affect the observed time series, it is necessary to remove them.

Calendar and seasonal adjustment are performed in the JDemetra+ application (version 2.2.1) using the TRAMO-SEATS method in the series of monthly data and in accordance with the Eurostat guidelines.

Because of the characteristics of the applied method of adjustment, adding new quarterly observations in the series may lead to a certain changes to the earlier, already published seasonally and calendar-adjusted index series.

### Data dissemination

The results of the survey are expressed in the form of indices and growth rates and since 2014 are published on a regular quarterly basis in the form of press releases on the website of the Agency for Statistics of BiH (www.bhas.gov.ba). The presentation and interpretation of the index are completely in line with those prescribed by EU-STS regulation allowing national and international users to compare the BiH distributive trade index with indices of other countries.

## Data revision

Regular press releases on distributive trade are published in the quarterly dynamics and contain preliminary data. Data revision implies that the data for the previous quarter (t-1) are revised in accordance with new information, and it is possible that the data published after revision differ from previously published, preliminary data. In the press release is clearly stated on which data are used so that users of statistical data can properly interpret them. For any change of the data and the reasons for doing that, users will be informed in an appropriate and transparent manner, in regular quarterly press releases and other publications for the public as well as on the website of the Agency for Statistics of BiH.

### Definitions

**Turnover** is the total invoiced amount that a business entity invoice to third parties for goods sold or service provided in the retail trade during the reference period, and it corresponds to the market value. Includes costs associated with the sale, such as transportation, packaging, etc. that are transferred to the customer, even if these amounts are stated separately on invoices. Value Added Tax (VAT) is excluded from the turnover.

**Distributive trade c**onsists of all types of trade activities, from supplying goods from the producer to distributing them to the final consumer. It comprises wholesale trade on own account, wholesale on a fee or contract basis, retail trade and repair of motor vehicles and motorcycles and personal and household goods.

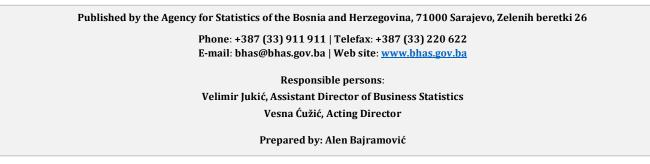
**Wholesale trade** is an activity of sale and resale of goods to industrial, trading and professional users and organisations as well as to other business entities engaged in wholesale and retail trade. It also includes transit goods trade (sales of goods, which is by a vendor's order directly delivered to a customer without being previously stored at the salesman's).

**Retail trade** includes the sale of goods to final consumers or households (for personal consumption or for using in household).

### Abbreviations

EU- European Union Eurostat- Statistical Office of the European Communities FIS- Federal Institute of Statistics of the Federation of BiH KD BiH 2010- Classification of activities of Bosnia and Herzegovina 2010 NACE Rev.2- European Classification of economic Activities RSIS- - Republika Srpska Institute of Statistics SBR- Statistical Business Register

- no occurrence





Please consider the environment before printing this document.