BOSNIA AND HERZEGOVINA AGENCY FOR STATISTICS OF BOSNIA AND HERZEGOVINA



FIRST RELEASE

CC (You are required to specify a data source when allowed in your product or application.

YEAR X

SARAJEVO, 26/11/2021

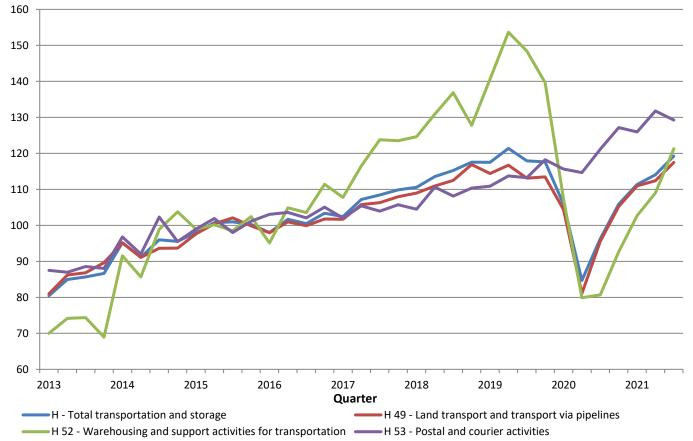
NUMBER 3

BUSINESS STATISTICS

TRANSPORTATION AND STORAGE TURNOVER INDICES IN BIH, III QUARTER 2021.

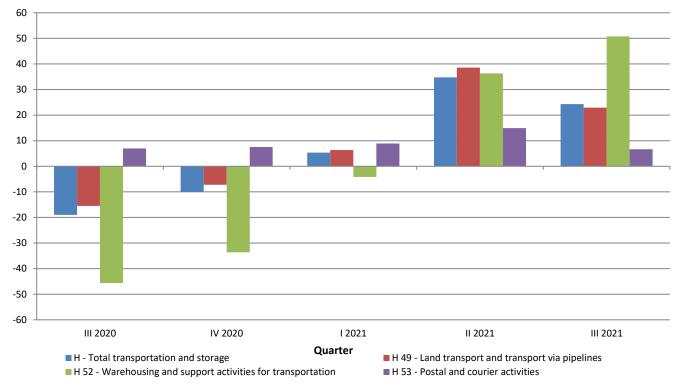
Total seasonally adjusted transportation and storage turnover in BiH in the third quarter of 2021 increased by 4.6% compared with the second quarter 2021. The increase in turnover was recorded in divisions of Land transport and transport via pipelines by 4.5%, Warehousing and support activities for transportation by 11.3%. Decrease was realized in Postal and courier activities by 1.9%.

Total seasonally adjusted transportation and storage index in the third quarter of 2021 recorded an increase of 19.2% compared with the base year (2015). The increase of the turnover index was realized in the areas of postal and courier activities of 29.3%, land transport and pipeline transport of 17.5% and warehousing and support activities in transport of 21.3% compared to on the base (2015) year.



Indices of transportation and storage turnover, seasonally adjusted series, BiH

The total transportation and storage turnover, working days adjusted data, in the third quarter of 2021 recorded an increase of 24.3% compared to the same quarter of the previous year. The turnover increased in the Postal and courier activities by 6.7%, Land transport and transport via pipelines by 22.9%, and in the Warehousing and support activities for transportation turnover by 50.8%.



Indices of transportation and storage turnover, seasonally adjusted series, BiH

In the structure of total transportation and storage turnover (gross, non-adjusted data) in the third quarter of 2021 the greatest share is realized in the Land transport and transport via pipelines (72.9%), followed by Warehousing and support activities for transportation (15.6%), Postal and courier activities (11.3%) and Air transport (0.2%).

Code		growth rates			turnover indices 2015=100				
KD BiH 2010	Activity- KD BiH 2010		<u> 2021</u> 2020	<u>III 2021</u> ø2020	111 2020	IV 2020	I 2021	II 2021	III 2021
Н	Total transportation and storage	8.3	24.3	27.0	100.0	109.7	101.9	114.7	124.3
H 49	Land transport and transport via pipelines	6.4	22.9	26.3	99.0	108.8	101.0	114.4	121.6
H50	Water transport	-	-	-	-	-	-	-	-
H 51	Air transport	Z	Z	Z	Z	Z	Z	Z	Z
H 52	Warehousing and support activities for transportation	30.6	50.8	55.1	91.7	96.5	87.0	106.0	138.3
H 53	Postal and courier activities	-2.4	6.7	4.8	117.6	132.9	127.0	128.6	125.5

Table 1:	Transportation	and storage	e turnover	indices -	gross	(non-adjusted)	series
TUDIC I.	manoportation	una storag	c curriover	marces	61033	(non aajastea)	501105

*data for previous period are revised

Table 2: Quarterly growth rates of other transportation and storage turnover calculated from value indices

Code KD BiH 2010	Activity- KD BiH 2010	<u> 2020</u> 2020	<u>IV 2020</u> III 2020	<u>I 2021</u> IV 2020	<u>II 2021</u> I 2021	<u>III 2021</u> II 2021
Н	Total transportation and storage	13.7	10.0	5.2	2.4	4.6
H 49	Land transport and transport via pipelines	17.9	10.1	5.4	1.3	4.5
H50	Water transportation	-	-	-	-	-
H 51	Air transport	Z	Z	Z	Z	z
H 52	Warehousing and support activities for transportation	1.0	14.8	10.9	6.1	11.3
H 53	Postal and courier activities	5.7	5.0	-0.9	4.6	-1.9

*seasonaly adjusted data

*data for previous period are revised

Table 3: Annual growth rates of other transportation and storage turnover calculated from value indices

Code KD BiH 2010	Activity- KD BiH 2010	<u>IV 2020</u> IV 2019	<u>I 2021</u> I 2020	<u>II 2021</u> II 2020	<u> 2021</u> 2020	<u>I-III 2021</u> I-III 2020
Н	Total transportation and storage	-9.9	5.4	34.7	24.3	21.0
H 49	Land transport and transport via pipelines	-7.2	6.3	38.6	22.9	21.9
H50	Water transportation	-	-	-	-	-
H 51	Air transport	Z	Z	Z	Z	z
H 52	Warehousing and support activities for transportation	-33.6	-4.2	36.3	50.8	27.3
H 53	Postal and courier activities	7.6	8.9	14.9	6.7	10.1

*working day adjusted data

*data for previous period are revised

Table 4: Quarterly value indices of transportation and storage turnover, 2015=100

Code KD BiH		2020	2020		2021		
2010	Activity- KD BiH 2010		IV	I	II	Ш	
н	Total transportation and storage	96.3	105.9	111.4	114.0	119.2	
H 49	Land transport and transport via pipelines	95.6	105.3	111.0	112.4	117.5	
H50	Water transportation	-	-	-	-	-	
H 51	Air transport	Z	Z	Z	Z	Z	
H 52	Warehousing and support activities for transportation	80.7	92.6	102.7	109.0	121.3	
H 53	Postal and courier activities	121.2	127.2	126.0	131.8	129.3	

*seasonally adjusted data

*data for previous period are revised

Code KD BiH 2010	Activity- KD BiH 2010	
Н	TRANSPORTATION AND STORAGE	
49	Land transport and transport via pipelines	
49.1	Passenger rail transport, interurban	
49.2	Freight rail transport	
49.3	Other passenger land transport	
49.4	Freight transport by road and removal services	
49.5	Transport via pipeline	
50	Water transport	
50.1	Sea and coastal passenger water transport	
50.2	Sea and coastal freight water transport	
50.3	Inland passenger water transport	
50.4	Inland freight water transport	
51	Air transport	
51.1	Passenger air transport	
51.2	Freight air transport	
52	Warehousing and support activities for transportation	
52.1	Warehousing and storage	
52.2	Support activities for transportation	
53	Postal and courier activities	
53.1	Postal activities under universal service obligation	
53.2	Other postal and courier activities	

Appendix: Extract from Classification of Activities KD BiH 2010

METHODOLOGY NOTES

Aim of survey

Primary goal of transportation and storage turnover statistics is to provide timely information on change of level of realized turnover and other relevant indicators. Transportation and storage turnover index is one of the indicators of economic activity in the country, which helps government bodies, and private sector enterprises in the decision-making process. It is also applied for the estimation of service sector output, household consumption, as well as in the calculation of national accounts. Survey methodology is completely harmonized with the one prescribed by Council Regulation (EC) No.1165/98 concerning short-term statistics from the 1998 (Annex D) and its amendments (hereinafter EU STS regulation) and with Eurostat recommendations for this statistical area.

Coverage

The survey comprises business entities/legal units, which are, by the main activity, registered within transportation and storage activities (section H). For the purpose of the survey, Classification of Activities in Bosnia and Herzegovina - KD BiH 2010 was used, and it is fully compliant with the European Classification of Economic Activities - NACE Rev. 2. Survey covers the entire territory of Bosnia and Herzegovina. Entrepreneurs are not included.

Sample design

In conducting survey on transportation and storage turnover in BiH the combined method of full coverage and stratified random sampling is used. The sample is divided into strata according to class of financial data (financial report of the previous year) and the activity of business entity (49, 50, 51, 52, 53). As an additional stratification variable, the number of employees is used. The chosen sample for transportation and storage in 2021 is representative at the level of Bosnia and Herzegovina and at the level of the Federation of BiH, Republic of Srpska and District Brčko.

Data collection and processing

In conducting the survey, the three statistical institutions in BiH participate. The main observation variable is quarterly turnover of business entity, excluding VAT, which is in accordance with EU-STS regulation separately stated. Data collected from the reporting units, using the forms K KPS TRANS 01 (divisions 49, 50, 51, 52) and K KPS USL 01 (for division H53 Postal Activities) are the basis for the evaluation data for the total population. Aggregation of turnover at higher levels (division, section or special aggregates) of activity is carried out prior to the compilation of indices.

Series of quarterly turnover data for division H53, from 2010 to 2013, are obtained by the combination of data from administrative sources and other statistical surveys. In the recalculation of historical series of data, overlapping method was used. In parallel with regular quarterly survey on transportation and storage turnover, conducted from 2015, data for reference quarters of 2014 are collected for division H53.

Index compilation

The transport and storage turnover index in BiH is expressed in nominal values and is calculated in relation to the new base (2015) year, which is applied in the calculation of the index from the first quarter of 2018. EU Regulation (EC) No. 472/2008 prescribes the application of the base year from January 2018 in EU member states. The turnover index is expressed in current prices (the impact of price changes has not been eliminated).

Seasonal and working day adjustment of index

Statistical institutions in BiH, considering data dissemination in the EU, are publishing indices in the following forms:

- original (unadjusted) indices,
- seasonally adjusted indices (SA seasonally adjusted) and
- calendar adjusted indices (WDA- working-day adjusted)

Since the seasonally and calendar adjusted indices are far more significant and representative for the users of statistical data, they are listed in tabular form.

Seasonal adjustment means that the data are adjusted for seasonal influences and calendar days. Quarterly indices and growth rates are, according to Eurostat's recommendations, presented and interpreted in seasonally adjusted form. Calendar adjustment implies that the data are adjusted for the impact of calendar and workdays. The data that are compared with the data from the same period of the previous year are presented and interpreted in the calendar-adjusted form of an index or growth rate. When these calendar effects significantly affect the observed time series, it is necessary to remove them.

Calendar and seasonal adjustments are performed in the JDemetra + application (version 2.2.1) using the TRAMO-SEATS method on the original quarterly data series in accordance with Eurostat guidelines. Due to the nature of the applied adjustment method, adding new observations may result in certain changes to an earlier series of already published seasonally and calendar-adjusted indices.

Data dissemination

Results of the survey are expressed in the form of indices and growth rates and since 2012 are published on a regular quarterly basis in the form of press releases on the website of the Agency for Statistics of BiH (www.bhas.ba). In the period from 2012 to 2017 results of the survey were published without division H53. In addition, in that period, seasonal and working day adjustment was not done. Since the first quarter of 2017 results of the survey are seasonally and calendar-adjusted and include division H53. The presentation and interpretation of the index is completely in line with those prescribed by EU-STS regulation allowing national and international users to compare the BiH transportation and storage index with indices of other countries.

Data revision


Regular press releases on transportation and storage turnover indices are published in the quarterly dynamics and contain preliminary data. Data revision implies that the data for the previous quarter (t-1) are revised in accordance with new information, and it is possible that the data published after revision differ from previously published, preliminary data. In the press release is clearly stated on which data are used so that users of statistical data can properly interpret them. For any change of the data and the reasons for doing that, users will be informed in an appropriate and transparent manner, in regular quarterly press releases and other publications for the public as well as on the website of the Agency for Statistics of BiH.

Definitions

Turnover is the total invoiced amount that a business entity invoice to third parties for goods sold or service provided during the reference period, and it corresponds to the market value. Includes costs associated with the sale, transferred to the customer, even if these amounts are stated separately on invoices. Value Added Tax (VAT) is excluded from the turnover, as well as other similar deductible taxes directly linked to turnover as well as all duties and taxes on the goods or services invoiced by the unit. Reduction in prices, rebates and discounts must be deducted. Price reductions, rebates and bonuses conceded later to clients, for example at the end of the year, are not considered. Income classified as other operating income, financial income and extraordinary income in company accounts is excluded from turnover.

Abbreviations

EU- European Union Eurostat- Statistical Office of the European Communities KD BiH 2010- Classification of activities of Bosnia and Herzegovina 2010 NACE Rev.2- European Classification of economic Activities SBR- Statistical Business Register STS – Short Term Business Statistics z- data are not published due to confidentiality reasons - no occurrence



Phone: +387 (33) 911 911 | Telefax: +387 (33) 220 622 E-mail: bhas@bhas.gov.ba | Web site: www.bhas.gov.ba

Responsible persons: Velimir Jukić, Assistant Director of Business Statistics Vesna Ćužić, Director

Prepared by: Alen Bajramović, Mirza Agić



Please consider the environment before printing this document.